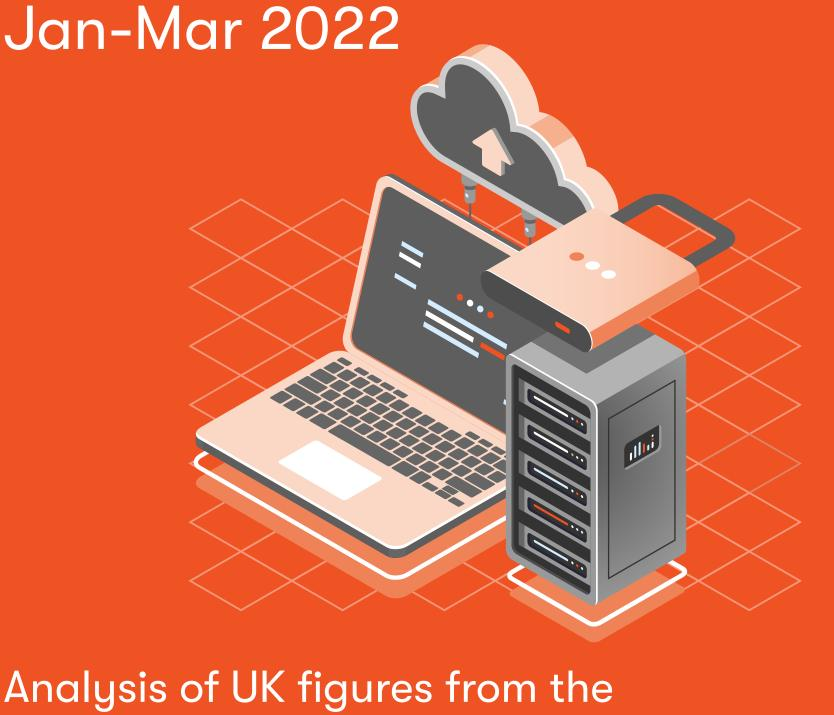
official data security incidents



Information Commissioner's Office

security incidents

total data



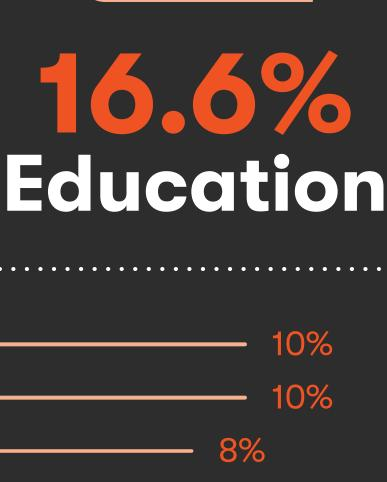
Jan-Mar 2022

security incidents

top 7 sectors for








11% 229 incidents

most common type

of security incident

Legal

Charitable & Voluntary —————



most common type

of incident by sector

18% (O) (O) 381 incidents

Data emailed to

incorrect recipient

10% 217 incidents Data posted or faxed to incorrect recipient

Unauthorised

access

Data posted or faxed to

incorrect recipient

- Local Government

- Health Sector

Data emailed to incorrect recipient - Education & Childcare



Ransomware

- Retail & Manufacture

top cyber security

37%

Phishing

incidents

29.8%

Ransomware

12.2% Other cyber 0.2% incident Cryptographic flaw 12.2% Unauthorised 4% access 4.6% **Brute Force** Malware **SOURCE: WWW.ICO.ORG.UK**



This infographic is copyright protected. All rights reserved. Any unauthorised reproduction or use is strictly prohibited, unless we grant such reproduction or use in writing. Unless specified, all intellectual property rights regarding this document and its contents are the exclusive property of Oryx Align Ltd. Uncontrolled when printed. E&OE.