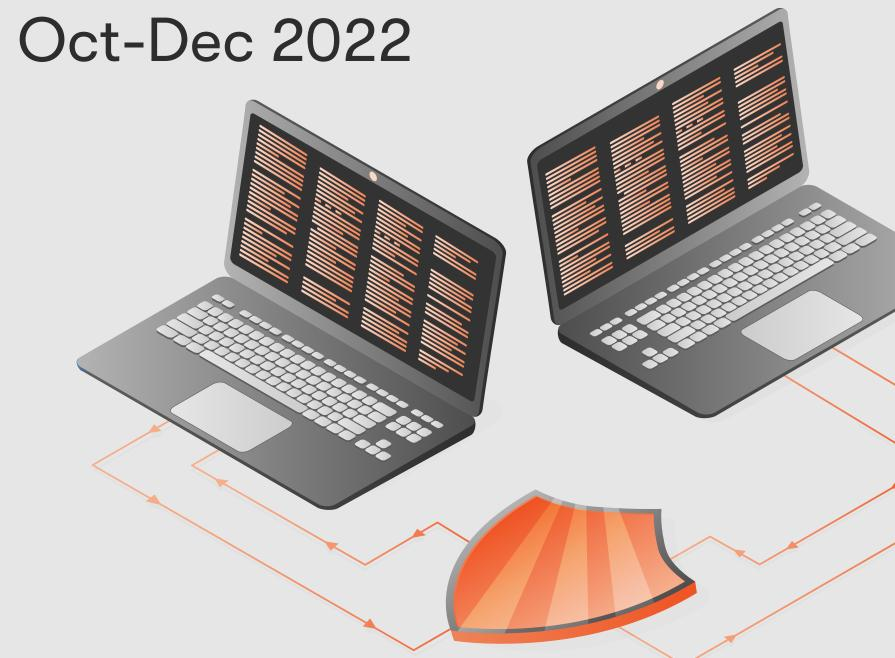
official data security incidents



Information Commissioner's Office

Analysis of UK figures from the

security incidents

total data



5 6 0 1 Oct-Dec 2022

7,322 reported cases

Apr-Jun 2022

security incidents

top 7 sectors for



11.6%



Finance, Insurance & Credit

Local Government





12.4% 720 incidents **Unauthorised**

most common type

of security incident



most common type

741 incidents

Phishing

10.9% 633 incidents Ransomware

access



- Ransomware **Healthcare:**

recipient

Retail & Manufacture:

Education & Childcare:

- Data emailed to incorrect

of incident by sector






36.5%

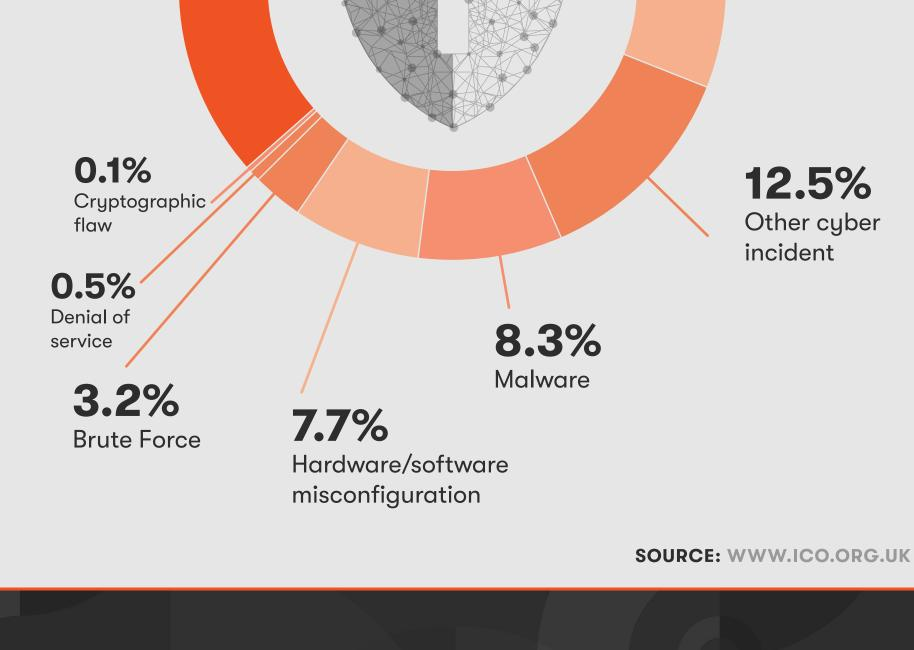
Phishing

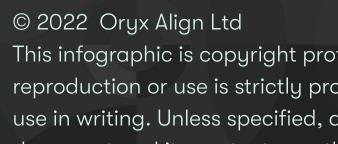


- Loss/theft of paperwork or

data left in insecure location







This infographic is copyright protected. All rights reserved. Any unauthorised reproduction or use is strictly prohibited, unless we grant such reproduction or use in writing. Unless specified, all intellectual property rights regarding this document and its contents are the exclusive property of Oryx Align Ltd. Uncontrolled when printed. E&OE.